

GOVERNMENT OF KARNATAKA

DEPARTMENT OF HEALTH & FAMILY WELFARE

COVID-19 MEDIA BULLETIN

DATE: 22-08-2023

The first case of Corona Virus infection, which has caused a pandemic resulting in catastrophic health implications and human miseries throughout the globe, was detected in state on 08.03.2020. It was a case of international traveler returning to Bengaluru Urban.

A robust surveillance system with elaborate contingency plan is in place for limiting the spread of the disease.

In the fight against COVID-19 pandemic an effective intervention in the form of COVID vaccination has been implemented in Karnataka since January 16th 2021 as per Government of India operational guidelines.

The state is addressing the ongoing challenge of COVID 19 through the 5 pillars of Management i.e., "Test- Track- Treat- Vaccinate and Adherence to COVID Appropriate Behaviour".

1	Today's Discharges	0
2	Total Discharges	4048369
3	Today's Tests Conducted	1721
4	Total Tests Conducted	71176745
5	Today's Positives	0
6	Total Active Cases	15
7	Deaths Reported Today	0
8	Total Covid Deaths	40315
9	Total Positive Cases	4088741
10	Positivity Rate for the day	0.00%
11	Weekly Total Positivity Rate [#]	0.27%
12	Case Fatality Rate (CFR) for the day	0.00
13	Weekly Case Fatality Rate [#]	0.00

From 16-08-2023 to 22-08-2023

	Screening at International Airports							
SI. No	Intl Airport	Last 24 hrs	Cumulative					
1	Total Passengers screened at Air ports	5280	3418225					
2	Total Passengers tested at Airports	0	95113					
3	Total Positives	0	767					

Date: 22-08-2023







COVID-19 Vaccination coverage report as on 22.08.2023 (3:30 PM) Source: CoWIN Portal district wise report							
	Day 948(till 3:30 PM)	Cumulative (16.01.2021 to 22.08.2023)					
Achievement of HCW 1st dose	0	766654					
Achievement of HCW 2nd dose	0	767123					
Achievement of HCW Precaution Dose	1	545418					
Achievement of FLW 1st dose	0	946409					
Achievement of FLW 2nd dose	0	949625					
Achievement of FLW Precaution Dose	0	610773					
Achievement of 12-14 years 1st dose	0	2325476					
Achievement of 12-14 years 2nd dose	0	2151239					
Achievement of 15-17 years 1st dose	0	2816443					
Achievement of 15-17 years 2nd dose	0	2719866					
Achievement of 18-44 years 1st dose	1	29396988					
Achievement of 18-44 years 2nd dose	2	29576511					
Achievement of 44-59yrs 1st dose	0	11601270					
Achievement of 44-59yrs 2nd dose	0	11776653					
Achievement of above 60 years 1st dose	0	7321575					
Achievement of above 60 years 2nd dose	0	7450867					
Achievement of 18+ years Precaution Dose	13	6717927					
Achievement of 60+ years Precaution Dose	5	3711424					
Achievement of > 45 years 1st dose	0	18922845					
Achievement of > 45 years 2nd dose	0	19227520					
Total 1st dose administered	1	55174815					
Total 2nd dose administered	2	55391884					
Total Precaution Doses administered	19	11585542					
Total Achievement	22	122152241					
Severe AEFIs	0	2					
Serious AEFIs	0	23					

LABOR[ATORY DATA

Test done details -21-08-2023							
Rapid Antigen Detection Test	RT PCR & Other methods	Total Test					
875	846	1721					
609754	836443	1446197					
3165442	9977684	13143126					
6954678	35436679	42391357					
3726803	10469262	14196065					
14456677	56720068	71176745					
	Rapid Antigen Detection Test 875 609754 3165442 6954678 3726803	Rapid Antigen Detection Test RT PCR & Other methods 875 846 609754 836443 3165442 9977684 6954678 35436679 3726803 10469262					

	Genome Sequencing COVID -19 Variants identified till date.										
SI.	VoC/VoI	March 2021- Dec- 2021		Jan-2022- Dec-2022		Jan-Apr-2023		May & june-2023		Grand Total	
No.		VOC reported	% contribution	VOC reported	% contribution	VOC reported	% contribution	VOC reported	% contribution	VOC reported	% contribution
1	Alpha	156	3.50%		-	-				156	0.76%
2	Beta	8	0.20%		-	-				8	0.03%
3	Delta & its Sublineages	4027	90.70%	599	4.02%					4626	22.78%
4	Others (ETA/kappa/ pango)	184	4.10%	961	6.45%	147	20.60%	23	8.42%	1315	6.47%
5	Omicron of Which	66	1.50%	13319	89.50%	564	79.32%	250	91.57%	14199	69.93%
5a	BA 1.1.529	62	93.90.%	1809	13.58%	2	0.35%			1873	13.19%
5b	BA1	4	6.10%	132	0.99%	0	0.00%			136	0.95%
5c	BA2	-		9904	74.53%	16	2.83%			9928	69.92%
5d	BA3	-	•	19	0.14%	2	0.35%	8	3.20%	21	0.14%
5e	BA4	-	•	102	0.76%	0	0.00%			102	0.71%
5F	BA5	-	•	1132	8.49%		0.00%			1132	7.97%
	(i) XBB			221	1.65%	544	96.45%	242	96.80%	1007	7.09%
	Total	4441		14879		711		273		20304	

^{*}Data received from SSU.









Programmatic Updates

Mental Health Counselling Data (held on 21.08.2023)

No of patients counselled	Cumulative No of patients counselled
0	2808460

1	Karnataka has operationalised State Control Room & District Control Room for real time monitoring, address COWIN portal issues, AEFI queries and media scanning.
02	"Corona Watch" Mobile AP-P- can be downloaded from https://covid19.karnataka.gov.inln this app you can see
	the spots visited by Positive Patients up to 14 days Prior to testing Positive. Also, it shows the nearest First
	Respondent Hospitals and Helpline numbers.
03	During the COVID-19 lockdown period, for assisting public on fever, cold, cough & respiratory
	Problems a unique helpline Number 14410 called "Apthamitra" has been started by Government of
	Karnataka. 210 lines have been reserved for receiving calls of COVID-19.
04	To know the Result of the Covid test using SRF ID, please followthe link-
	https://www.covidwar.karnataka.gov.in/service1

Appeal to Public: Any individual who has been in personal contact with COVID-19 infected person must remain in Home Isolation irrespective of having any symptoms or not. Also, should self-notify if symptomatic to nearest Government Hospital or free call "Aptamitra" Helpline 14410. Follow COVID appropriate behavior such as maintain personal hygiene, wear mask covering both nose and mouth, use tissue paper/handkerchief while coughing or sneezing, frequently wash hands with soap and water or use hand sanitizer, maintain social distance and avoid attending mass social gatherings etc.,

All the Guidelines and Advisories are available at State Health and Family Welfare Department Website:

https://karunadu.karnataka.gov.in/hfw/kannada/Pages/covid-19.aspx

Govt. of Karnataka Official COVID-19 Information Website:

http://covid19.karnataka.gov.in

Wear Mask Follow Physical Distancing Maintain Hand Hygiene Vaccinated Page 3 of 6

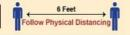
Date: 22-08-2023

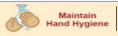
COVID-19 Vaccination Program Information:

District wise COVID-19 vaccination coverage Cumulative till 22.08.2023, 3:30 PM (Source: District wise coverage in CoWIN Portal) Achievement of 12-14 Achievement of 15-17 Achievement of 18-44 ent Health Care Worker Achievement Front Line Worker District Achievement of 45+ year **Total Achievement** of 18+ years of 60+ years Precaution Dose 2nd Dose 2nd Dos 1st Dose 2nd Dose 1st Dose 1st Dose 1st Dose 2nd Dose 2nd Dose 1st Dose 1st Dose 2nd Dose 1st Dose 2nd Dose RRMP Belagavi Mysore Bellary Tumkur Kalaburgi Vijayapura Dakshina Kannada Dharwad Hassan Bagalkot Mandya Raichur Bangalore Urban Chitradurga Shimoga Bidar Davanagere Kolar Haver Koppa Uttar Kannada Udupi Chikkaballapu Yaddir Bangalore Rural Ramanagara Chikamagalu Gadaq Chamarajanaga Kodagu 2325476 2151239 Total

Date: 22-08-2023

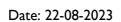




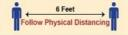




	Districtwise Abstract of COVID-19									
SI. No	District Name	Today's Positives	Total Positives	Today's Discharges	Total Discharges	Total Active Cases	Today's Reported Covid Deaths	Total Covid Deaths	Death due to Non- Covid reasons	
1	Bagalakote	0	41322	0	40953	0	0	369	0	
2	Ballari	0	117807	0	116012	0	0	1793	2	
3	Belagavi	0	101948	0	100940	0	0	1006	2	
4	Bengaluru Rural	0	80828	0	79914	0	0	914	0	
5	Bengaluru urban	0	1886960	0	1869944	15	0	17000	1	
6	Bidar	0	30117	0	29693	0	0	420	4	
7	Chamarajanagara	0	44473	0	43934	0	0	528	11	
8	Chikkaballapura	0	56264	0	55801	0	0	462	1	
9	Chikkamagaluru	0	58293	0	57886	0	0	407	0	
10	Chitradurga	0	46719	0	46477	0	0	242	0	
11	Dakshina Kannada	0	137328	0	135462	0	0	1856	10	
12	Davanagere	0	58510	0	57881	0	0	629	0	
13	Dharwada	0	86537	0	85116	0	0	1414	7	
14	Gadag	0	30727	0	30388	0	0	339	0	
15	Hassana	0	146021	0	144710	0	0	1309	2	
16	Haveri	0	27305	0	26629	0	0	676	0	
17	Kalaburagi	0	78029	0	77133	0	0	896	0	
18	Kodagu	0	50946	0	50591	0	0	354	1	
19	Kolara	0	64392	0	63725	0	0	667	0	
20	Koppala	0	41621	0	41076	0	0	545	0	
21	Mandya	0	102537	0	101825	0	0	712	0	
22	Mysuru	0	234544	0	231968	0	0	2576	0	
23	Raichuru	0	46500	0	46130	0	0	370	0	
24	Ramanagara	0	31352	0	31003	0	0	349	0	
25	Shivamogga	0	86324	0	85173	0	0	1150	1	
26	Tumakuru	0	160993	0	159768	0	0	1225	0	
27	Udupi	0	96512	0	95962	0	0	550	0	
28	Uttara Kannada	0	72332	0	71512	0	0	820	0	
26	Vijayanagar	0	151	0	151	0	0	0	0	
30	Vijayapura	0	41285	0	40762	0	0	523	0	
31	Yadagiri	0	30028	0	29817	0	0	211	0	
32	Others*	0	36	0	33	0	0	3	0	
	Total	0	4088741	0	4048369	15	0	40315	42	













Annexure – I

	Today's Discharges						
Sl.No	District Name	Total	Patient Number*				
1	Bagalakote	0	0				
2	Ballari	0	0				
3	Belagavi	0	0				
4	Bengaluru Rural	0	0				
5	Bengaluru Urban	0	0				
6	Bidar	0	0				
7	Chamarajanagara	0	0				
8	Chikkaballapura	0	0				
9	Chikkamagaluru	0	0				
10	Chitradurga	0	0				
11	DakshinaKannada	0	0				
12	Davanagere	0	0				
13	Dharwada	0	0				
14	Gadag	0	0				
15	Hassana	0	0				
16	Haveri	0	0				
17	Kalaburagi	0	0				
18	Kodagu	0	0				
19	Kolara	0	0				
20	Koppala	0	0				
21	Mandya	0	0				
22	Mysuru	0	0				
23	Raichuru	0	0				
24	Ramanagara	0	0				
25	Shivamogga	0	0				
26	Tumakuru	0	0				
27	Udupi	0	0				
28	Uttara Kannada	0	0				
29	Vijayanagar	0	0				
30	Vijayapura	0	0				
31	Yadagiri	0	0				
	Total	0					

^{*} Patient numbers are State P Code

Annexure – 2

Date: 22-08-2023

No COVID-19 Death reported today.



